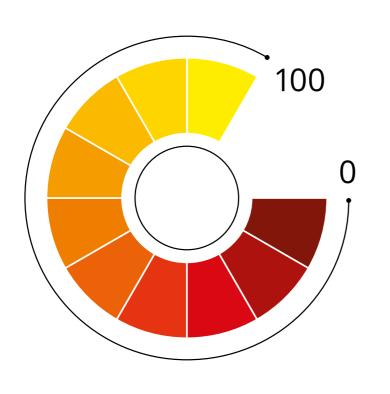


# CORRUPTION PERCEPTIONS **INDEX 2019**

A majority of countries are showing little to no improvement in tackling corruption. Our analysis suggests that reducing big money in politics and promoting inclusive political decision-making are essential to curbing corruption.

## **IN A NUTSHELL**





#### **2/3** OF COUNTRIES **SCORE BELOW**

**TOP COUNTRIES** 



#### The CPI scores 180 countries and territories by their perceived levels of public sector corruption, according to experts and businesspeople.

# THE CPI USES A SCALE FROM **0 TO 100**

100 is very clean and 0 is highly corrupt

#### THE **AVERAGE** COUNTRY **SCORE IS**

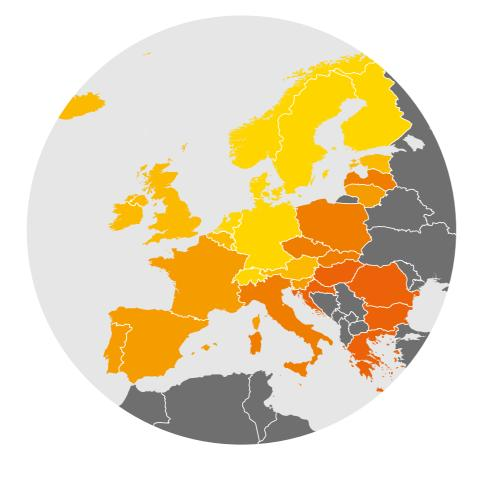


#### 100 0 DENMARK **87**/100 01 NEW ZEALAND **87**/100 02 **86**/100 FINLAND 03 SINGAPORE **85**/100 04 85/100 SWEDEN 05 SWITZERLAND 85/100 06 - **16**/100 VENEZUELA 176 **15**/100 YEMEN 177 • **13**/100 SYRIA 178 • **12**/100 SOUTH SUDAN 179 **9**/100 SOMALIA 180 0 100 **GLOBAL AVERAGE**



**BOTTOM COUNTRIES** 

#### **NO COUNTRY EARNS A PERFECT SCORE**



**HIGHEST** SCORING REGION

## **WESTERN EUROPE & EUROPEAN UNION**

/100

AVERAGE REGIONAL SCORE



**LOWEST** SCORING REGION

**SUB-SAHARAN AFRICA** 



AVERAGE REGIONAL SCORE



**SINCE 2018** 

#### **SINCE 2012:**



**COUNTRIES IMPROVED\*** 

Including:



**COUNTRIES DECLINED\***  GREECE










**AUSTRALIA** 

**CANADA** 





Including:



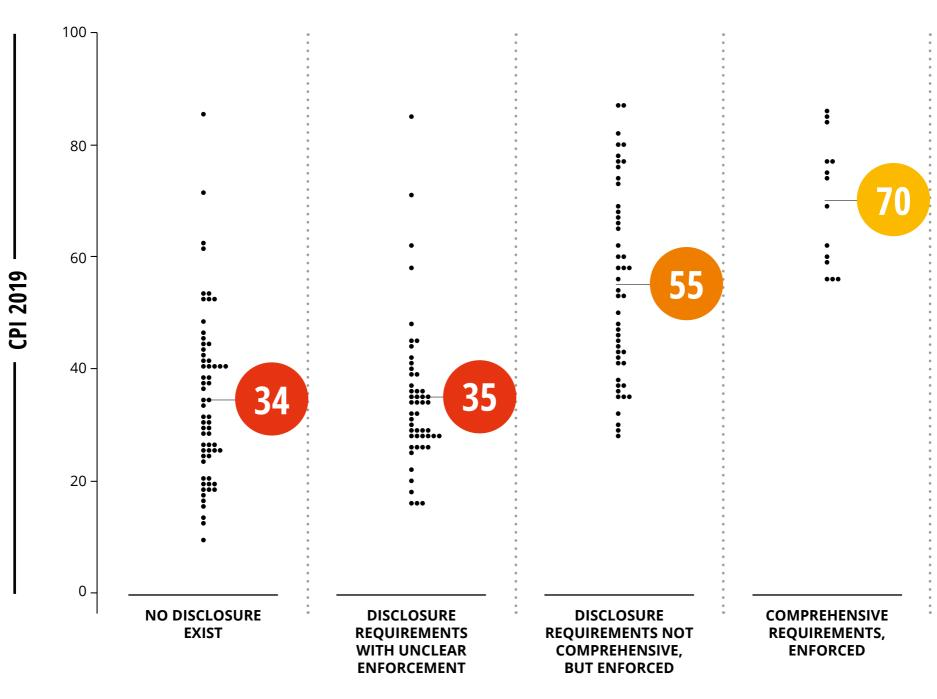
THE REMAINING COUNTRIES MADE **LITTLE OR NO PROGRESS** IN THE FIGHT AGAINST CORRUPTION IN RECENT YEARS

## **POLITICAL INTEGRITY**

Keeping big money out of politics is essential to ensure political decision-making serves the public interest and curb opportunities for corrupt deals.

#### **TRANSPARENCY** IN **CAMPAIGN FINANCE**

Countries that perform well on the CPI have strong enforcement of campaign finance regulations.

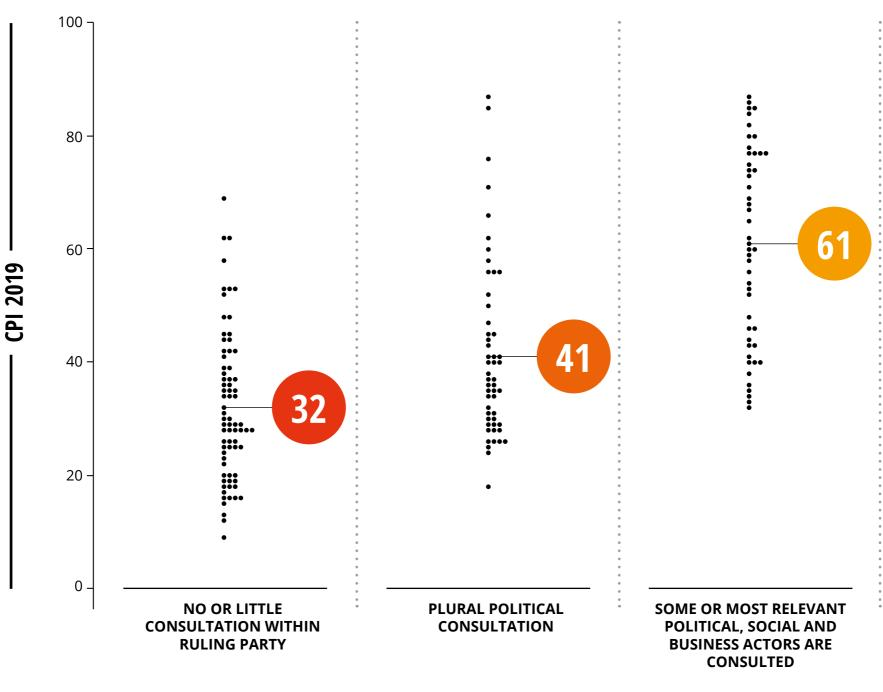


- VARIETIES OF DEMOCRACY (V-DEM) 2019 "DISCLOSURE OF CAMPAIGN DONATIONS" -

Greater transparency of campaign donations is associated with lower levels of corruption. Each dot represents a country's CPI 2019 score and the circles represent the average CPI score as compared to the strength of enforcement.

#### POLITICAL **DECISION-MAKING**

Countries that **perform well** on the CPI have broader consultation in policy decisions.



VARIETIES OF DEMOCRACY (V-DEM) 2019 "RANGE OF CONSULTATION" ----

Broad consultation in political decision-making is associated with lower levels of corruption. Each dot represents a country's CPI 2019 score and the circles represent the average CPI score as compared to the extent of consultation.

#### **RECOMMENDATIONS TO STOP CORRUPTION**



MANAGE **CONFLICTS OF INTEREST** 







REINFORCE **CHECKS AND BALANCES** 



CONTROL POLITICAL **FINANCING** 



TACKLE PREFERENTIAL TREATMENT



**STRENGTHEN ELECTORAL INTEGRITY** 

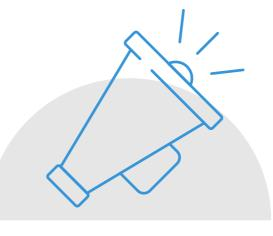


**EMPOWER CITIZENS** 

# WHAT YOU CAN DO



Read the full report at transparency.org/cpi2019



Speak out on social media



**Contact your local chapter** to see how you can help

Since its inception in 1995, the Corruption Perceptions Index, Transparency International's flagship publication, is the leading global indicator of public sector corruption.

The index offers an annual snapshot of perceived public sector corruption by ranking countries from all over the globe.



This work from Transparency International (2020) is licensed under CC BY-ND 4.0 (i) (=)